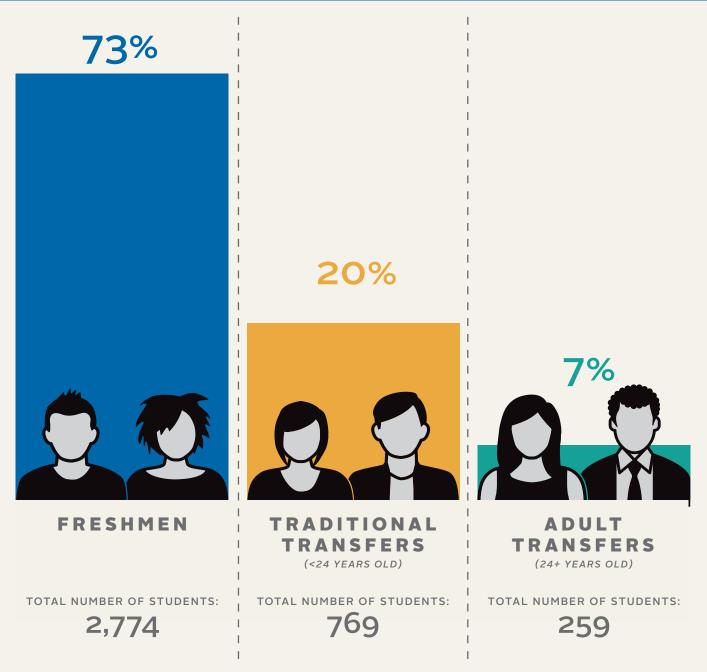


# **2020 NEW UNDERGRADUATE FALL ENROLLMENT**




NUMBERS MAY NOT ADD TO 100% DUE TO ROUNDING.

NUMBERS BASED ON DEGREE-SEEKING STUDENTS.

Institutional Research and Market Analytics and Marketing Communications

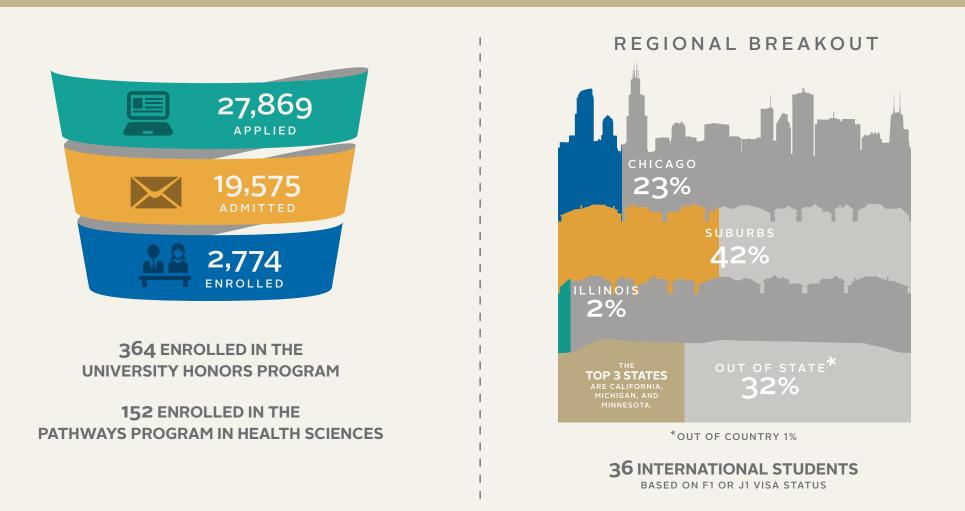
This data excludes new transfer students who enrolled in the School of Continuing and Professional Studies (SCPS)

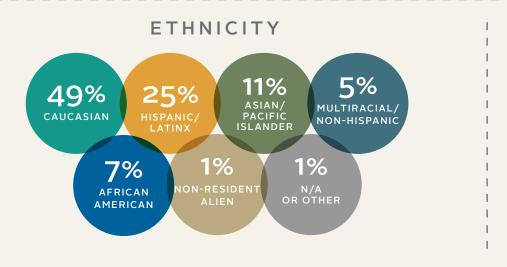


## DEPAUL UNIVERSITY

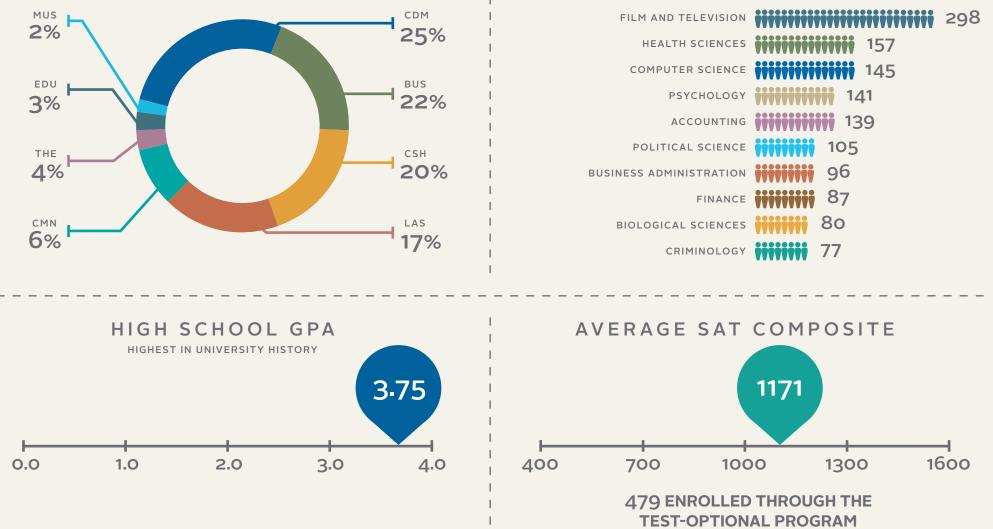
# **2020 NEW ENROLLMENT PROFILE:**

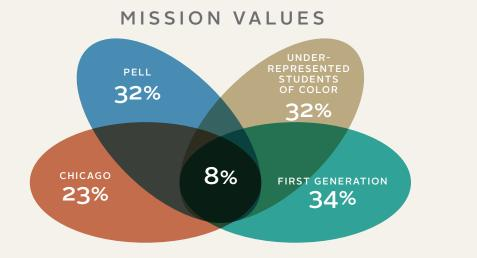
FRESHMEN






COLLEGE BY ENROLLMENT





**TOP 10 MAJORS** 



REGIONAL BREAKOUTS ARE BASED ON PARENTS' ADDRESS.

NUMBERS MAY NOT ADD TO 100% DUE TO ROUNDING. NUMBERS BASED ON DEGREE-SEEKING STUDENTS.

Institutional Research and Market Analytics and Marketing Communications

**2020 NEW ENROLLMENT PROFILE: TRADITIONAL TRANSFERS** (<24 YEARS) **REGIONAL BREAKOUT** 3,262 APPLIED 16% 2,103 69% 2% 769 14% ENROLLED

MORA

DEPAUL UNIVERSITY

OUT OF COUNTRY <1%



### **TOP 10 COMMUNITY COLLEGE FEEDERS**

COLLEGE OF DUPAGE	<b>*********</b> 105
HARPER COLLEGE	<b>;;;;;;;;;;</b> 78
OAKTON COMMUNITY COLLEGE	<b>;;;;;;;;;;</b> 78
HAROLD WASHINGTON COLLEGE	<b>****</b> 40
COLLEGE OF LAKE COUNTY	<b>iiii</b> 40
AINE VALLEY COMMUNITY COLLEGE	<b>††††</b> 40
JOLIET JUNIOR COLLEGE	18
ELGIN COMMUNITY COLLEGE	<b>††</b> 17
WILBUR WRIGHT COLLEGE	13
TRITON COLLEGE	12

## **TOP 10 MAJORS iiiiii** 73 FINANCE 71

45

39

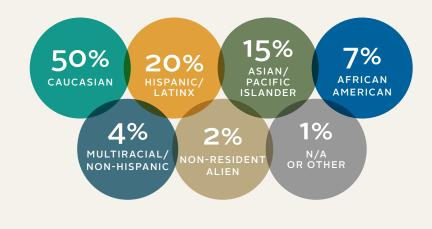
38

34

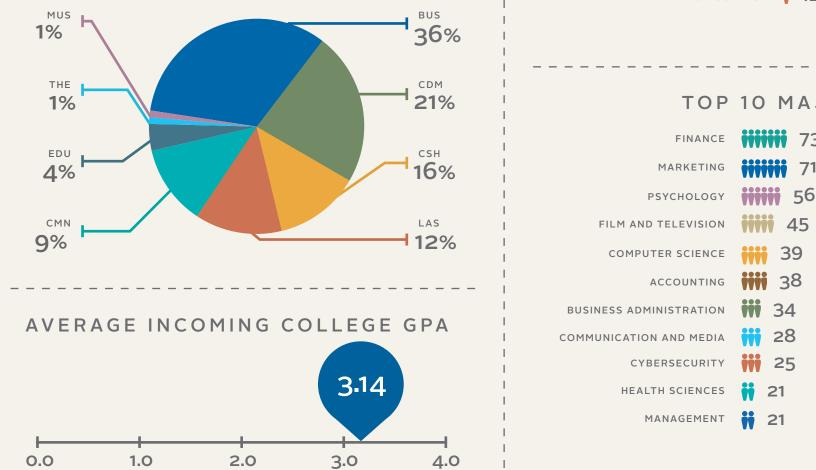
28

25

#### ETHNICITY



COLLEGE BY ENROLLMENT



#### AVERAGE AGE 21 YEARS OLD

TRANSFERS <24 INCLUDED IN HANDOUT.

REGIONAL BREAKOUTS ARE BASED ON FIRST MAIL ADDRESS SUBMITTED BY STUDENT.

NUMBERS MAY NOT ADD TO 100% DUE TO ROUNDING. NUMBERS BASED ON DEGREE-SEEKING STUDENTS.

Institutional Research and Market Analytics and Marketing Communications This data excludes new transfer students who enrolled in the School of Continuing and Professional Studies (SCPS)